

RADIUS

RADIUS is ideal for:

- House of Worship
- Theatres, Auditoria and Performing Arts Centers
- Live Music Clubs
- Corporate AV Houses
- Live Production/Regional Rental Houses
- Dry Hire





Total system optimization

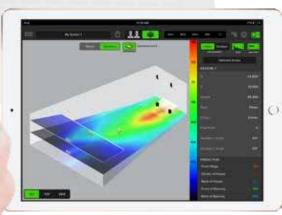
With an extremely approachable design for engineers and system techs of all levels, EAWmosaic™ offers powerful design, prediction and system optimization. This single, comprehensive app solution delivers intuitive and powerful control over your RADIUS system.







Rig View Discovery, grouping, and configuration of all networked loudspeakers



Venue View Venue design, prediction, and system optimization online or offline



EAWmosaic provides simple PDF export of system design with critical system properties

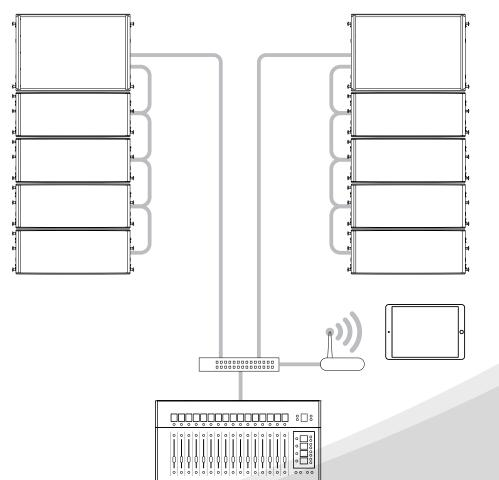
Innovations that matter

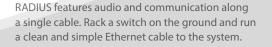
Innovating for the sake of innovating can be less than inspiring. Technology should drive solutions and make things easier. RADIUS harnesses powerful technology to make it easier and faster to achieve great sounding results. After all, time is money.

Near-instant optimization

The RADIUS array features OptiLogic. Through a clever combination of integrated infrared transceivers and tilt sensors, each module knows its exact position and splay angle within the array. This provides instant group and acoustical output optimization.

- Compensates for array size, audience geometry, and throw distance
- Works both on and off network with full optimization via back panel as needed
- Further optimize with four pre-defined voicings to suit musical style and user taste







Quickly test the system before deployment using the built-in *Output Check* to ensure all components in the system are operating perfectly.

EAWmosaic is updated frequently. Images shown may differ from download version.



simple audio runs when off network

10 Inlet and loop connection points for powerCON[™] runs

Precision at all costs

RADIUS benefits from EAW's long history of precision acoustical design, game-changing processing, and unwavering commitment to developing optimized components in each and every design. The result is spectacular fidelity at any level.

The power of math

Harnessing powerful integral DSP to optimize audio quality before it even leaves the loudspeaker is a true EAW strength. RADIUS leverages proven algorithms that have redefined sonic performance.

- Focusing™ corrects inherent acoustical anomalies to deliver immaculate impulse response throughout the entire coverage pattern.
- DynO™ intelligently preserves a clean impulse response even at the highest output levels.

Quality components

Every RADIUS loudspeaker employs compact Power Factor Corrected Class-D amplification providing 1000W or more of clean, efficient power. Custom, precision transducers developed specifically for RADIUS achieve the perfect balance of output, long-term reliability, fidelity, and weight.

Dante[™] With a Dante[™] implementation that allows audio and communication along a single Ethernet cable, a RADIUS system reduces cabling cost and setup complexity. Plus, up to 10 devices can be daisy-chained without the need for a switch.

4

A finish that fits

Bringing everything together in a package that meets both rigorous tour demands and aesthetically-demanding installs was a primary RADIUS design goal. With a unique cabinet construction, clean lines, and minimal branding, RADIUS is right at home in any application.

Perfect balance

RADIUS enclosures bridge the gap between robust structural integrity and portability. Birch is used for structural support and acoustically-significant elements, while poplar is used elsewhere to reduce weight. Each enclosure is finished with our extremely durable, protective RoadCoat™.







Yoke Mounts



SBX100 Standmount



RSX18 Caster Pallet



Accessories

A wide range of available accessories ensures application flexibility and tour-ready protection and transportability.

RSP-1 Friction knob adjustable speaker-to-sub mounting pole (3.6-5.9 ft / 1085-1785 mm)

RSP-2 Hand crank adjustable speaker-to-sub mounting pole (3.0-5.0 ft / 940-1505 mm)

EyeBolt Kit Eyebolt kit containing 4 M10 eyebolts of 38mm length and washers

RSX8x Cover Padded, nylon cover for the RSX86 / RSX89

RSX12x Cover Padded, nylon cover for the RSX126 / RSX129

RSX12M Cover Padded, nylon cover for the RSX12M

RSX8x Yoke Mount Variable angle U-bracket for RSX86 / RSX89

RSX12x Yoke Mount Variable angle U-bracket for RSX126 / RSX129

RSXV Rain Guard Vertically oriented rain guard RSX86 / RSX89/ RSX126 / RSX129

Array Accessories

FBX100 RSX208L/RSX12 Flybar

SBX100 RSX208L stand mount adaptor (up to 2)

RSXH Rain Guard Horizontally oriented rain guard for RSX208L / RSX12/ RSX18

Quad Array Case ATA-rated case for up to four RSX802L modules and FBX100

Subwoofer Accessories

RSX12 Cover Padded, nylon cover for the RSX12

RSXH Rain Guard Horizontally oriented rain guard RSX208L / RSX12/ RSX18 / RSX218

RSX18 Cover Padded, nylon cover for the RSX18

RSX218 Cover Padded, nylon cover for the RSX218

RSX18 Caster Pallet Transport and store up to three RSX18 subwoofers

RSX218 Caster Pallet Transport and store up to three RSX218 subwoofers



Operating Range (-10 dB, Hz)	65 Hz to 18 kHz
Calculated Maximum Output Peak (dB SPL)	131 dB
Nominal Coverage (degrees)	Horizontal 120°, Vertical 12°
Subsystems	LF: 1 x 8 in cone, 2 in voice coil, vented LF/MF: 1 x 8 in cone, 2 in voice coil, vented HF: 2 x 1 in exit, 1.4 in voice coil compression driver, horn-loaded
Amplifier Power	3x 500W
Weight (lb. / kg)	40.5 / 18.4
Dimensions (imperial / metric)	9.8x27x13 / 249x683x332



RSX126/RSX129

Operating Range (-10 dB, Hz)	48 Hz to 20 kHz
Calculated Maximum Output Peak (dB SPL)	136 dB
Nominal Coverage (degrees)	RSX126: Horizontal 60°, Vertical 45° RSX129: Horizontal 90°, Vertical 60°
Subsystems	LF: 1 x 12 in cone, 3 in voice coil, vented HF: 1 x 1 in exit, 1.7 in voice coil compression driver, horn-loaded
Amplifier Power	2x 500W
Weight (lb. / kg)	58.0 / 26.3
Dimensions (imperial / metric)	27x16.3x16.5 / 683x414x419



RSX86/RSX89

Operating Range (-10 dB, Hz)	68 Hz to 20 kHz
Calculated Maximum Output Peak (dB SPL)	125 dB
Nominal Coverage (degrees)	RSX86: Horizontal 60°, Vertical 45° RSX89 Horizontal 90°, Vertical 60°
Subsystems	LF: 1 x 8 in cone, 2 in voice coil, vented HF: 1 x 1 in exit, 1.4 in voice coil compression driver, horn-loaded
Amplifier Power	2x 500W
Weight (lb. / kg)	33.4 / 15.1
Dimensions (imperial / metric)	19.5x12.4x12.8 / 498x315x326



RSX12M

Operating Range (-10 dB, Hz)	50 Hz to 20 kHz
Calculated Maximum Output Peak (dB SPL)	130 dB
Nominal Coverage (degrees)	90° x 90°
Subsystems	LF: 1 x 12 in cone, 2.5 in voice coil, vented HF: 1 x 1 in exit, 1.8 in voice coil compression driver, coaxial-loadec
Amplifier Power	2x 500W
Weight (lb. / kg)	35 / 16
Dimensions (imperial / metric)	19x19x13 / 501x489x333



Operating Range (-10 dB, Hz)	40 Hz to 300 Hz	
Calculated Maximum Output Peak (dB SPL)	130 dB	
Nominal Coverage (degrees)	Horizontal 360°, Vertical 360°	
Subsystem	LF: 1 x 12 in cone, 3 in voice coil, vented	455
Amplifier Power	1000W	
Weight (lb. / kg)	76.0 / 34.5	
Dimensions (imperial / metric)	17x25x23 / 437x640x595	



RSX218

the same and the same of the s		
Operating Range (-10 dB, Hz)	27 Hz to 125 Hz	
Calculated Maximum Output Peak (dB SPL)	141 dB	
Nominal Coverage (degrees)	Horizontal 360°, Vertical 360°	53333
Subsystem	LF: 2 x 18 in cone, 3 in voice coil, vented	233272
Amplifier Power	1400W	
Weight (lb. / kg)	153 / 69.4	
Dimensions (imperial / metric)	20.6x44x31 / 523x1118x791	



RSX1	\circ
/ V I	~
1 1/1	()

Operating Range (-10 dB, Hz)	30 Hz to 140 Hz	
Calculated Maximum Output Peak (dB SPL)	132 dB	
Nominal Coverage (degrees)	Horizontal 360°, Vertical 360°	
Subsystem	LF: 1 x 18 in cone, 3 in voice coil, vented	
Amplifier Power	1000W	
Weight (lb. / kg)	93.6 / 42.5	
Dimensions (imperial / metric)	20.25x36x31 / 514x919x790	







Eastern Acoustic Works

One Main Street | Whitinsville, MA 01588 | USA tel 800 992 5013 / +1 508 234 6158 www.eaw.com