

CAM160

8 INPUT x 1 OUTPUT 160 W MIXER-AMPLIFIER

DESCRIPTION

The new EAW Commercial CAM160 is an integrated audio mixer and power amplifier outfitted with comprehensive input/output facilities and feature sets to provide exceptional versatility from a highly cost-effective package. Designed for a wide range of fixed installation applications, the CAM160 offers "all in one" functionality without need for add-ons such as expansion modules.

The CAM160 is equipped with six actively balanced combination mic/line inputs as well as individual adjustable potentiometers for line level input, mic level input and mic level input with 24-volt DC phantom power. Input 1 also offers the flexibility of an integrated transformer for connection to telephone paging systems.

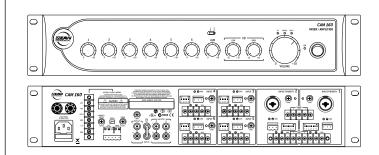
Inputs 1 and 2 are divided into four discrete input sections: a combination XLR/TRS connector, Phoenix connector, or terminal strip. Meanwhile, Inputs 3, 4, 5 and 6 offer both Phoenix connectors and terminal strips. Two pairs of RCA connectors allow unbalanced auxiliary (Aux) signals to enter the amplifier via Aux 1 and Aux 2, both of which are attenuated by a potentiometer on the front of the amplifier.

Two levels of priority can be established on Inputs 1 and 2, initiated with external contact closures or adjustable signal threshold levels. External volume control is possible through a Phoenix connector and user supplied potentiometer. A two-position Phoenix connector allows the internal fault relay to be connected to redundant systems. And, an adjustable pre-announcement chime is also included.

Front panel controls include a level control for each input, a toggle switch for Aux 1 or Aux 2 selection, and one Aux master level control for the selected Aux. Low and high EQ controls offers 12 dB of boost or cut at 100 Hz and 10 kHz, respectively. A master volume control affords output volume control, while distinctive LEDs indicate power (green), signal (amber), overload (red), and fault (red).

The CAM160 provides 160 watts of output power at 100 volts, 70.7 volts, 25 volts and 4 Ohms. An intelligent output stage is fully protected against permanent damage caused by overloading, shorts and thermal faults.

The CAM160 will operate on 100 volts to 240 volts AC power (50/60 Hz), and is supplied by a detachable IEC power cord. A combination banana plug/binding post connection is also provided for connecting an external 24-volt DCbackup battery.



Features

- Two combination 1/4-inch/XLR/Phoenix, or barrier strip Mic/Line inputs
- Four Phoenix connector or barrier strip Mic/Line inputs
- · Selectable 24-volt phantom power
- · Two stereo auxiliary inputs
- Multiple priority levels
- Transformer-balanced telephone paging on Input 1
- Signal processing loop
- Internal fault-activated relay
- External volume control
- 4-0hm, 25-volt, 70-volt and 100-volt outputs
- Automatic changeover to 24-volt DC backup power
- · Universal power supply

Applications

Paging Systems

· Houses of Worship

Hotel and Ballrooms

Meeting Rooms

Schools

Offices

Foreground/Background Music Systems



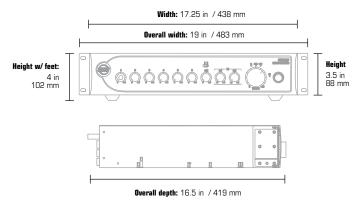
CAM160

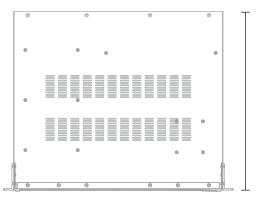
8 INPUT x 1 OUTPUT 160 W MIXER-AMPLIFIER

PERFORMANCE

Input 1-8 (balanced / unbala	nced)		
	Impedance		
Mic	Balanced, 2.7k (Balanced, 2.7k Ohm	
Line	Balanced, 30k Ohm		
Aux	Unbalanced, 15k Ohm		
Input Protection			
	RFI and Level Pr	rotected	
Input Gain Trim Range			
	-3dB to 40dB (Mic Input)		
	-23dB to 20dB (Line input)		
Max Input Level			
-	+19dBV		
Microphone Input E.I.N. (20	Hz – 20kHz)		
	-124dBV		
Common Mode Rejection Ra			
Mic Input	60dB Typical		
Line Input	30dB Typical		
Dynamic Range			
	105dB		
Frequency Response			
	20Hz – 20kHz +	-/-1dB	
Distortion			
	<0.1% 20Hz –	20kHz	
Operating Range (+OdB/- 3d	B)		
	40Hz – 15kHz		
Output Power			
	160W @ 100V		
	160W @ 70.7V		
	160W @ 25V		
	160W @ 4 0hm		
PHYSICAL			
Front Controls			
	Туре	Range	
Inputs 1-6	Level	0 to 10	
Aux 1 and 2	Level	0 to 10	
EQ	Lo	+/- 12dB @ 100Hz	
	High	+/- 12dB @ 10 kHz	
Volume	Level	0 to 10	
Power	AC Mains	On/Off	
Aux 1 or 2 Selector	Toggle	1 or 2	

Туре	Range
Trim Pot	-3dB to 40dB (Mic Input) -23dB to 20dB (Line Input)
DIP	Line, Mic, 24V Phantom, Ducking Threshold, Transformer enable (Input 1 only), High-Pass Filter, 10 dB Pac
DIP	Line, Mic, 24V Phantom, High-Pass Filter, 10 dB Pag
	In/Out
	+/- 10dB
	+/- 10dB
	3 Position Phoenix
	2 Position Phoenix
100Hz – 240HzVAC	50/60 Hz 220W
24V	
with feet	4.0 x 17.25 x 14.6
w/o feet	3.5 x 17.25 x 14.6
	102 x 483 x 381
	88 x 483 x 381
_	
20.8	9.3
24	10.7
55103-1, EN55103-2, E	N55022 (Emissions),
īck N484, PSE	
	Trim Pot DIP DIP 100Hz - 240HzVAC 24V





Depth: 14.6 in / 381 mm