

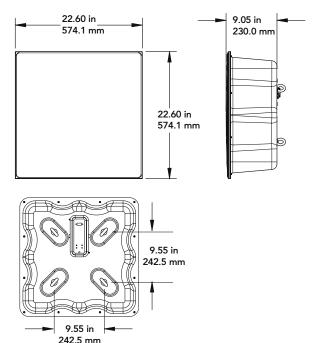
High-Output Ceiling-Mounted Loudspeaker

DESCRIPTION

The CIS961 ceiling loudspeaker features a powerful 3-way design that provides exceptional performance, especially in high ceiling, large-space applications. The CIS961 (60-degree by 60-degree dispersion) incorporates four 5.25-inch LF cone woofers, four 4-inch MF cone woofers and a 1-inch-exit HF compression driver mounted on a large horn that foster superior pattern control. The application of proprietary frequency shading techniques facilitates the eight cone woofers working together to provide LF output and impact equal to that of a 12-inch LF woofer.

The CIS961 is supplied with an integral 70V/100V line transformer, rated to a maximum of 128 watts. Tap settings are adjustable by means of a recessed rotary switch on the front bezel that allows selection of 128-, 64-, 32-, and 16-watt taps at 70 volts, and 128-, 64-, and 32-watt taps at 100 volts. In addition, the transformer can be bypassed, presenting an 8-ohm load to low-impedance systems.

A sealed, painted, 18-gauge steel back can is square in shape, and designed to mount in a 24-inch ceiling grid. The back can includes a recessed Euroblock input connector, with detachable mating plug, concealed behind a hinged metal cover plate. A ceramic screw terminal block is also present. Mounting is accomplished using the integral eyebolts on the rear to suspend the loudspeaker with optional, adjustable, wire rope rigging. A cable clamp secures the incoming loudspeaker cable.





Features

- 3-way design for very high-quality, high-output reproduction
- Frequency-shaded passive crossover
- Unique driver array for wide-bandwidth pattern control
- Integral 70.7/100V transformer with power-tap selector
- · Fully appointed one-piece back can

Applications

- · Meeting Rooms
- Hotels
- Houses of Worship
- · Boardrooms
- Courtrooms
- Multi-Purpose Facilities
- Multizone Paging/Music Systems



High-Output Ceiling-Mounted Loudspeaker

SPECIFICATIONS

PRODUCT DATA Model Name: CIS961 Part Number: 0026852

SPECIFICATION SHEET TABULAR DATA

Descriptive Data: Ways Mode Туре 3-Way Full-Range Single Amp

CONFIGURATION

Subsystem: Transducer Loading LF 4 × 5.25 in cone Sealed

MF 4 × 4.5 in cone Sealed HF 1 × 1 in exit

Operating Mode: Amplifier Channels External Signal Processing

Single-amp LF/MF/HF HPF

PERFORMANCE

Operating Range: 82 Hz to 20 kHz

Nominal Beamwidth: 60° Horz Vert

Axial Sensitivity (whole space SPL):

LF/MF/HF 93 dB 82 Hz to 20 kHz

Input Impedance (ohms): Nominal Minimum LF/MF/HF 8 7.2 @ 1000 Hz

Input Taps (LF/MF/HF): 70 V: 128 W / 64 W / 32 W / 16 W

100 V: 128 W / 64 W / 32 W

High Pass Filter: High Pass=>60 Hz, 12 dB/octave Butterworth

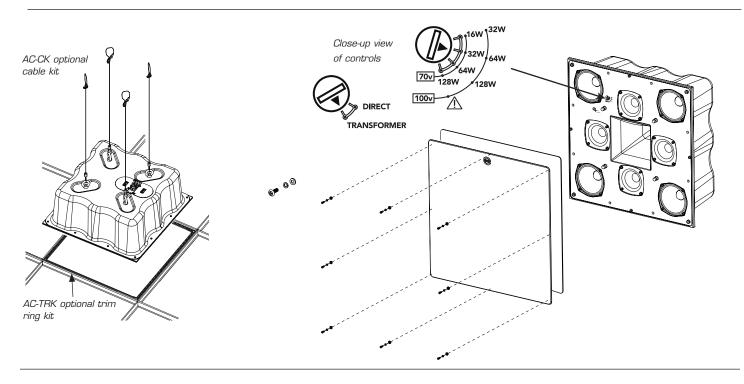
Accelerated Life Test: LF/MF/HF 40 V 200 W @ 8 ohm

Calculated Axial Output Limit (whole space SPL):

Average Peak LF/MF/HF 115 dB 121 dB

PHYSICAL

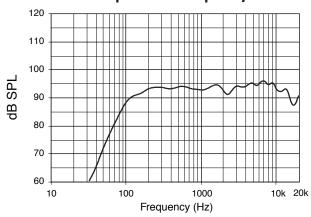
Height (front face): 22.60" / 574.1 mm Width (front face): 22.60" / 574.1 mm Depth (from face, backwards): 9.05" / 230.0 mm Weight: 48 lb / 22 kg



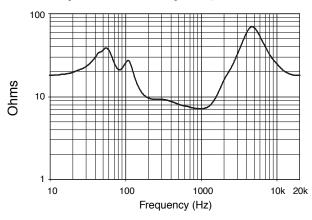


High-Output Ceiling-Mounted Loudspeaker

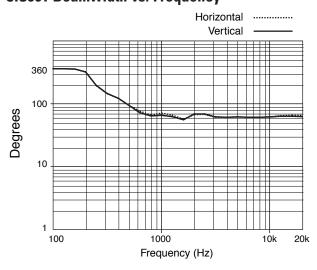
CIS961 Axial Response vs. Frequency



CIS961 Impedance vs. Frequency



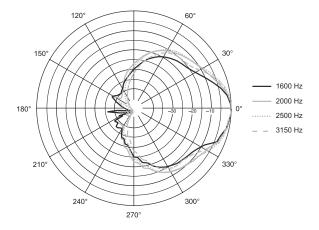
CIS961 Beamwidth vs. Frequency

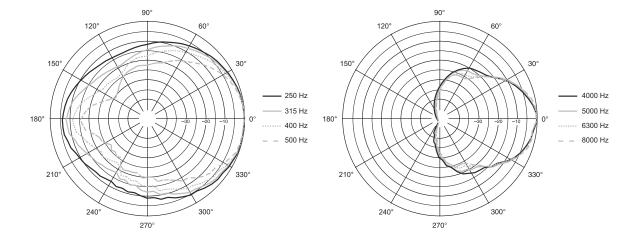


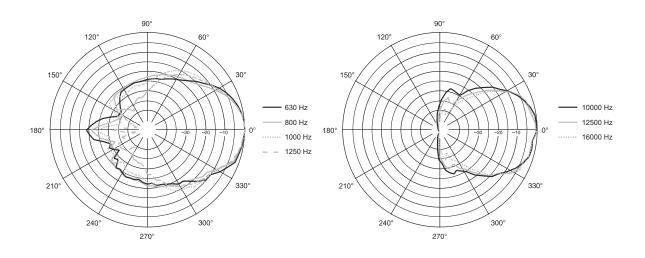


High-Output Ceiling-Mounted Loudspeaker

CIS961 Vertical Polars









High-Output Ceiling-Mounted Loudspeaker

CIS961 Horizontal Polars

