

CXA160

2 INPUT X 1 OUTPUT 160 W POWER AMPLIFIER

DESCRIPTION

The new EAW Commercial CXA160 power amplifier features a flexible input/output design that makes it ideal for stand-alone operation as well as a convenient solution where additional system zones need to be added. Specifically intended for a wide variety of installation applications, CXA160 is outfitted with both a standard audio input as well as a dedicated priority input, combining to make them very cost-effective two-input by one-output units.

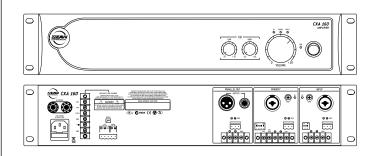
Two combination mic/line inputs are actively balanced, with individual adjustable potentiometers for line level input, mic level input, and mic level input with 24-volt DC phantom power. Input 1 and the priority input are divided into four discrete input sections: a combination XLR/TRS connector, Phoenix connector, or barrier strip. Meanwhile, a Parallel output provides handy "loop-through" capability - the means to pass un-amplified line level signals downstream to additional amplifiers via barrier strip, Phoenix, 1/4-inch or XLR outputs.

Priority announcements can be initiated with external contact closures or adjustable signal threshold levels. External volume control is also possible through a Phoenix connector as well as a user-supplied potentiometer. Further, a two-position Phoenix connector allows the internal fault relay to be connected to redundant systems.

Front panel controls include low and high EQ controls which offer 12 dB of boost or cut at 100 Hz and 10 kHz, respectively. A master volume control offers output volume control, while distinctive LEDs indicate power (green), signal (amber), overload (red), and fault (red).

The CXA160 provides 160 watts of output power at 100 volts, 70.7 volts, 25 volts and 4 Ohms. An intelligent output stage is fully protected against permanent damage caused by overloading, shorts and thermal faults.

CXA160 operates on 100 volts to 240 volts AC (50/60 Hz) and is supplied by a detachable IEC power cord. A combination banana plug/binding post connection is also provided for connecting an external 24-volt DC backup battery.



Features

- Two combination 1/4-inch/XLR/Phoenix, or barrier strip Mic/Line inputs
- One parallel output on barrier strip, Phoenix, 1/4-inch or XLR
- Selectable 24-volt phantom power
- Dedicated priority input
- Internal fault-activated relay
- · External volume control
- 4-0hm, 25-volt, 70-volt and 100-volt outputs
- Automatic changeover to 24-volt DC backup power
- · Universal power supply

Applications

- Paging Systems
- · Houses of Worship
- Hotel and Ballrooms
- Meeting Rooms
- Schools
- Offices
- Foreground/Background Music Systems



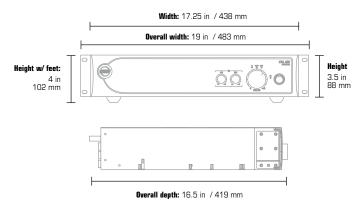
CXA160

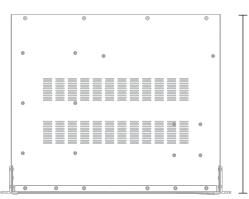
2 INPUT X 1 OUTPUT 160 W POWER AMPLIFIER

PERFORMANCE

Inputs	Impedance		
Mic	Balanced, 2.7k Ohm		
Line	Balanced, 30k Ohm		
Input Protection			
	RFI and Level Protected		
Input Gain Trim Range			
	-3dB to 40dB (Mic Input)		
	-23dB to 20dB (Line input)		
Max Input Level	Load to Load terrio impais		
THE THE TOTAL	+19dBV		
Microphone Input E.I.N. (2			
mor opnone input Eimit ti	-124dBV		
Common Mode Rejection I	· = · · = ·		
Mic Input	60dB Typical	_	
	30dB Typical		
Line Input Dynamic Range	эни туркан	_	
Dynamic hange	405-10		
Francis Decrees	105dB		
Frequency Response	2011 20111 / 4 / 5		
Distantism	20Hz – 20kHz +/-1dB		
Distortion			
0 0	<0.1% 20Hz – 20kHz		
Operating Range (+OdB/- :			
	40Hz – 15kHz		
Output Power			
	160W @ 100V		
	160W @ 70.7V		
	160W @ 25V		
	160W @ 4 0hm		
PHYSICAL			
Front Controls			
	Type Range		
EQ	Lo +/- 12dB @ 100Hz		
	High +/- 12dB @ 10 kHz		
Volume	Level 0 to 10		
Power	AC Mains On/Off		
		_	

Rear Controls	Туре	Pango
lt- 1 0		Range
Inputs 1–2	Trim Pot	3dB to 40dB (Mic Input) -23dB to 20dB (Line Input)
Input 1	DIP	Parallel Enable, High-Pass Filter, 10 dB Pad
Input 2	DIP	Line, Mic, 24V Phantom, High-Pass Filter, 10 dB Pag
100Hz HPF		In/Out
External Volume Control		3 Position Phoenix
Fault Relay		2 Position Phoenix
Mains Power		
AC	100Hz – 240HzVAC	50/60 Hz 220W
DC	24V	
Dimensions (inches)		
H x W x D	with feet	4.0 x 17.25 x 14.6
	w/o feet	3.5 x 17.25 x 14.6
Dimensions (millimeters)		
H x W x D	with feet	102 x 483 x 381
	w/o feet	88 x 483 x 381
Weight (approximate net lb/	kg)	
	17.7	7.9
Shipping weight (lb/kg)		
	22.8	10.2
Operating temperature rang	e	
	–10°C to 45°C, 14°F	to 113°F
EMC STANDARDS:		
U.Spart 15 of the FCC Rules, EN EN55024 (Immunity)	55103-1, EN55103-2, E	N55022 (Emissions),
Canada - ICES-003		
000000		
SAFETY STANDARDS:		
cTUVus, cULus (pending), KETI, C-T	īck N484, PSE	
ORDERING DATA:		
P/N 0020861		





Depth: 14.6 in / 381 mm