

## **DESCRIPTION**

The SB products are EAW's premium subwoofers designed for the most demanding professional applications. A broad range of capabilities and sizes provide the designer with selections that can be specifically matched to their application. Top quality drivers, engineered by EAW, provide the highest output and best sonic performance possible for a given form factor. All SB models are direct radiating, with optimally tuned, vented enclosures. SB subwoofers are the choice where the best sonic performance, highest reliability, and most robust physical construction are required.

The SB330zF is a high output, mid-size subwoofer system. This versatile, all-purpose subwoofer is designed for portable use where the fatter-sounding output of an 18 inch driver is desired. The SB330zF is engineered to complement the KF300z Series in small format arrays, but it also works well with any full-range loudspeaker. Its applications include: band/club PA, small houses of worship, small auditoriums/theaters, A/V systems, hotel ballrooms, cruise ships, small dance clubs, DJ monitoring, and drum-fill monitoring.

The SB330zF is designed to be used with today's sophisticated digital signal processing to optimize the LF response. EAW's MX Series processors are recommended for the required crossover and equalization.

Six Year Warranty.

## 18 inch SUBWOOFER

See TABULAR DATA notes for details, half space = floor-mounted

CONFIGURATION		
Subsystem		
	Transducer	Loading
SUB	1x 18 in cone	Vented
Operating Mode		
	Amplifier Channels	External Signal Processing
Single-amp	LF	DSP w/1-way filter
PERFORMANCE 1		
Operating Range	35 Hz to 148 Hz	
Nominal Beamwidth		
Horz	360°	
Vert	360°	
Axial Sensitivity (SPI	_)	
LF (whole space)	96 dB	35 Hz to 148 Hz
LF (half space)	102 dB	35 Hz to 148 Hz
Input Impedance (ohms)		
	Nominal	Minimum
LF	8	6.8 @ 40 Hz
High Pass Filter		
High Pass	=> 30 Hz, 12 dB/octave But	terworth
Accelerated Life Test	2	
System LF	75 V	700 W @ 8 ohm
Transducer (AES)	1000 W	
Calculated Axial Output Limit (SPL)		
	Average	Peak
LF (whole space)	124 dB	130 dB
LF (half space)	130 dB	136 dB
ORDERING DATA		
Description		Part Number

0.12 = 1.11.10 = 7.11.1			
Description	Part Number		
SB330zF 18 in Subwoofer Black	0009000		
SB330zF 18 in Subwoofer White	0010958		
Optional Accessories			
Fly Clip with Ring	0001386		
Fly Clip with Hook	179001		
3/8-16 Forged Shoulder Eyebolt	104001		

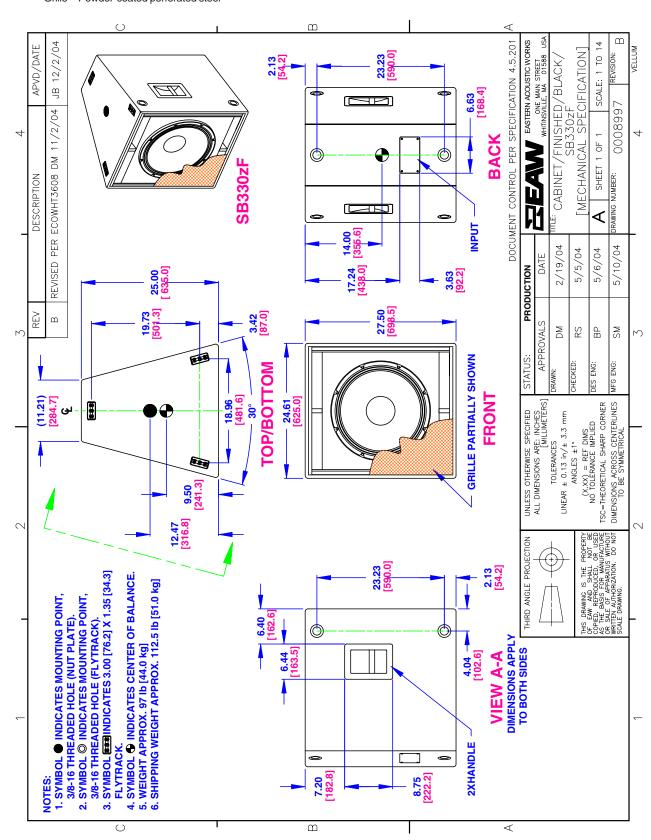
<sup>1</sup> To achieve specified performance, the listed external signal processing with EAW-provided settings is required.

<sup>2</sup> For recommendations to select power amplifier size refer to: "HOW MUCH AMPLIFIER POWER DO I NEED?" on the EAW web site.

## **ENCLOSURE**

Material Baltic birch plywood

Finish Grille Powder-coated perforated steel



NOTE: This drawing has been reduced. Do not scale.

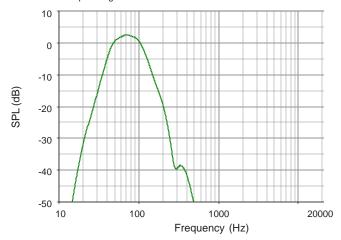


## **PERFORMANCE DATA**

See NOTES GRAPHIC DATA for details

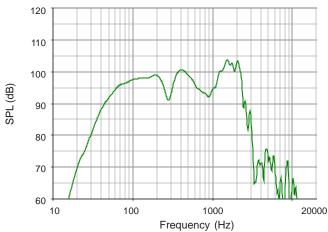
## Frequency Response: Processed

LF Whole Space = green

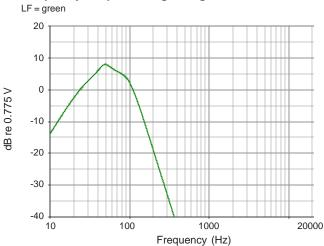


# Frequency Response: Unprocessed

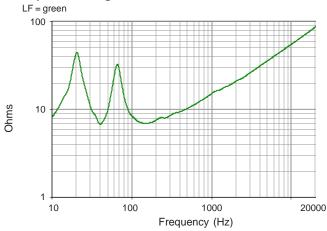
LF Whole Space = green



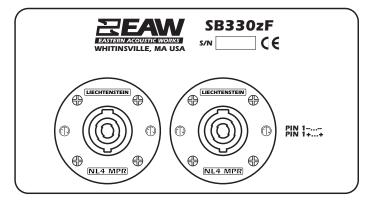
# Frequency Response: Digital Signal Processor



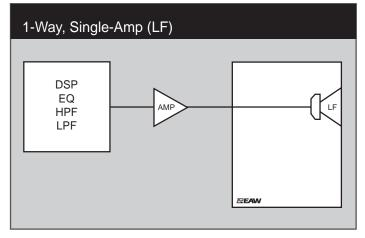
# Impedance Magnitude



## **INPUT PANEL**



## SIGNAL DIAGRAM



### **LEGEND**

**DSP:** User-supplied Digital Signal Processor.

**HPF:** High Pass Filter for crossover or specified High Pass Filter.

LPF: Low Pass Filter for crossover.

LF/MF/HF: Low Frequency / Mid Frequency / High Frequency.

AMP: User-supplied Power Amplifier.

XVR: Passive LPFs, HPFs, and EQ integral to the loudspeaker.

## **NOTES**

#### TABULAR DATA

- 1. Measurement/Data Processing Systems: Primary FChart: proprietary EAW software; Secondary Brüel & Kjær 2012.
- 2. Microphone Systems: Earthworks M30; Brüel & Kjær 4133
- 3. Measurements: Dual channel FFT; length: 32 768 samples; sample rate: 48 kHz; logarithmic sine wave sweep.
- 4. Measurement System Qualification (includes all uncertainties): SPL: accuracy +/-0.2 dB @ 1 kHz, precision +/-0.5 dB 20 Hz to 20 kHz, resolution 0.05 dB; Frequency: accuracy +/-10%, precision +/-0.1 Hz, resolution the larger of 1.5 Hz or 1/48 octave; Time: accuracy +/-10.4 µs, precision +/-0.5 µs, resolution 10.4 µs; Angular: accuracy +/-10, precision +/-0.5°, resolution 0.5°.
- 5. Environment: Measurements time-widowed and processed to eliminate room effects, approximating an anechoic environment. Data processed as anechoic or fractional space, as noted.
- 6. Measurement Distance: 7.46 m. Acoustic responses represent complex summation of the subsystems at 20 m. SPL is referenced to other distances using the Inverse Square Law.
- 7. Volts: Measured rms value of the test signal.
- 8. Watts: Per audio industry practice, "loudspeaker watts" are calculated as voltage squared divided by rated nominal impedance. Thus, these are not True Watt units of energy as defined by International Standard.
- 9. SPL: (Sound Pressure Level) Equivalent to the average level of a signal referenced to 0 dB SPL = 20 microPascals.
- 10. Subsystem: This lists the transducer(s) and their acoustic loading for each passband. Sub = Subwoofer, LF = Low Frequency, MF = Mid Frequency, HF = High Frequency.
- 11. Operating Mode: User selectable configurations. Between system elements, a comma (,) = separate amplifier channels; a slash (/) = single amplifier channel. DSP = Digital Signal Processor. IMPORTANT: To achieve the specified performance, the listed external signal processing must be used with EAW-provided settings.
- 12. Operating Range: Range where the processed Frequency Response stays within -10 dB SPL of the power averaged SPL within this range; measured on the geometric axis. Narrow band dips are excepted.
- 13. Nominal Beamwidth: Design angle for the -6 dB SPL points, referenced to 0 dB SPL as the highest level.
- 14. Axial Sensitivity: Power averaged SPL over the Operating Range with an input voltage that would produce 1 W at the nominal impedance; measured with no external processing on the geometric axis, referenced to 1 m.
- 15. Nominal Impedance: Selected 4, 8, or 16 ohm resistance such that the minimum impedance point is no more than 20% below this resistance over the Operating Range.
- 16. High Pass Filter: This helps protect the loudspeaker from excessive input signal levels at frequencies below the Operating Range.
- 17. Accelerated Life Test: System: Maximum test input voltage applied with an EIA-426B defined spectrum; measured with specified signal processing; Transducer: AES2-1984 R 1997.
- 18. Calculated Axial Output Limit: Highest average and peak SPLs possible during the Accelerated Life Test. The Peak SPL represents the 2:1 (6 dB) crest factor of the Life Test signal.

### **GRAPHIC DATA**

- 1. Resolution: To remove insignificant fine details, 1/12 octave cepstral smoothing was applied to acoustic frequency responses and 1/3 octave cepstral smoothing was applied to the beamwidth and impedance data. Other graphs are plotted using raw data.
- 2. Frequency Responses: Variation in acoustic output level with frequency for a constant input signal. Processed: normalized to 0 dB SPL. Unprocessed inputs: 2 V (4 ohm nominal impedance), 2.83 V (8 ohm nominal impedance), or 4 V (16 ohm nominal impedance) referenced to a distance of 1 m.
- 3. Processor Response: The variation in output level with frequency for a constant input signal of 0.775 V = 0 dB reference.
- 4. Impedance: Variation in impedance magnitude, in ohms, with frequency without regard to voltage/current phase. This means the impedance values may not be used to calculate True Watts (see 8 above).

